FAYETTEVILLE STATE UNIVERSITY

http://www.uncfsu.edu/

Brief Description

A comprehensive university offering degree programs at the baccalaureate, masters and doctoral levels. Instructional programs are organized under the schools of Business and Economics, Education, and the College of Arts and Sciences. Provides undergraduate instruction in the educational center at nearby Fort Bragg/Pope AFB. Offers graduate degrees in elementary education, middle grades education, special education, educ. admin. and supervision, secondary education, business administration, English, history, biology, mathematics, psychology, political science, sociology, master of arts in teaching, and doct. in educ. leadership. FSU is committed to equality of opportunity. To further racial integration, the University actively seeks to recruit and enroll a greater number of non-Black students.

History

Established as Howard School in 1867. Became state-supported State Colored Normal School in 1877, and Normal State School in 1926. First four-year class graduated and institution renamed Fayetteville State Teachers College in 1939. Became Fayetteville State College in 1963 and Fayetteville State University in 1969. Merged into the University of North Carolina in 1972.

Location

Fayetteville (city-county population: 303,000), home of Fort Bragg/Pope AFB (48,000) and a trade and business center in the sandhills area, designated as an "All American City." Nearby are the resorts of Southern Pines and Pinehurst.

Academic Calendar (1997-98)

Class Periods				Vacations/Holidays		
Fall Term	Spring Term	Summer Terms	Commencement	Fall Break	Winter Break	Spring Break
8/20-12/13	1/10-5/8	5/20-6/24, 7/2-8/8	12/13, 5/9	-	12/14-1/7	3/11-3/14

Undergraduate Enrollment (Fall 1997):

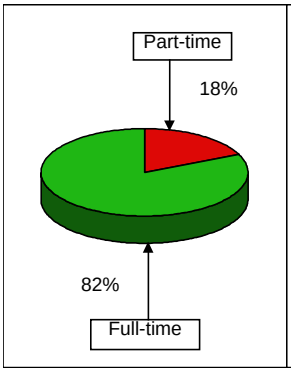

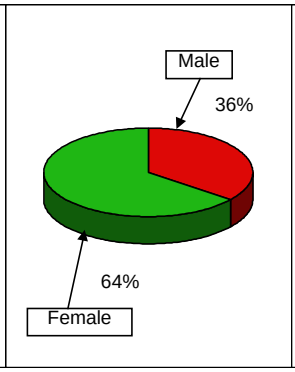

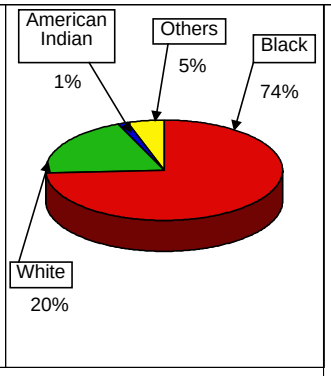

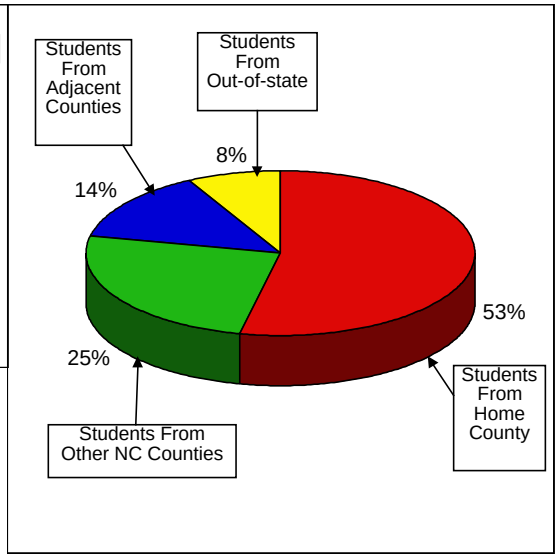

Student Services

Alumni Affairs
Career Services
Counseling
Cultural Programs
Discipline/Judiciary
Fraternities: 4
Food Service
Disabled Student Serv
Health Services
Housing
Intercollegiate Athletics
International Students
Intramural & Recreation
Minority Student Serv
Orientation
Religious Affairs
Research
Security
Sororities: 4
Student Activities
Student Center
Student Records
Testing
Veterans

Est. Annual Student Costs (1997-98)

Tuition	in-state	$900
	out-of-state	$8,028
Required Fees		$560
Room	(double occupancy)	$1,900
Board	(full meal plan)	$1,500
Books*		$350
Other Expenses	in-state	$2,164
	out-of-state	$2,988
Total Student Budget		
	in-state	$7,374
	out-of-state	$15,326

*Includes book rental only.

Student Financial Aid, 1996-97

% of Freshmen Receiving Any Aid	**73.0%**
% of Freshmen Receiving Any Need-Based Aid	**71.0%**
% of Full-Time Undergrad. Students Receiving Pell Grants	**65.1%**

Scholarship Programs: Numerous scholarships and other forms of financial aid available; consult campus catalog and contact Financial Aid Office.

Priority Application Filing Date:	April 1
Earliest Date of Award Notification:	May 1
Latest Date of Award Notification:	Into fall semester

Note: Dates given above are approximate. Actual dates may vary from year to year. Consult campus catalog.

Director of Student Financial Aid: Ms. Brenda Moore
Telephone Number: 910-486-1325

Freshman Class Profile (Fall 1997)*

FAYETTEVILLE STATE UNIVERSITY

Number of Freshmen:

High School Class Rank	Combined Recentered SAT Score: 1200 or more	1100-1199	1000-1099	900-999	800-899	700-799	<700	Total
Top 10%	4	2	8	4	1	1	0	20
Next 10%	1	4	11	13	10	4	0	43
Next 30%	3	3	11	40	68	42	13	180
Bottom Half	0	4	2	13	65	109	36	229
Total	8	13	32	70	144	156	49	472

*Includes only freshmen with SAT scores and a reported high school class rank.

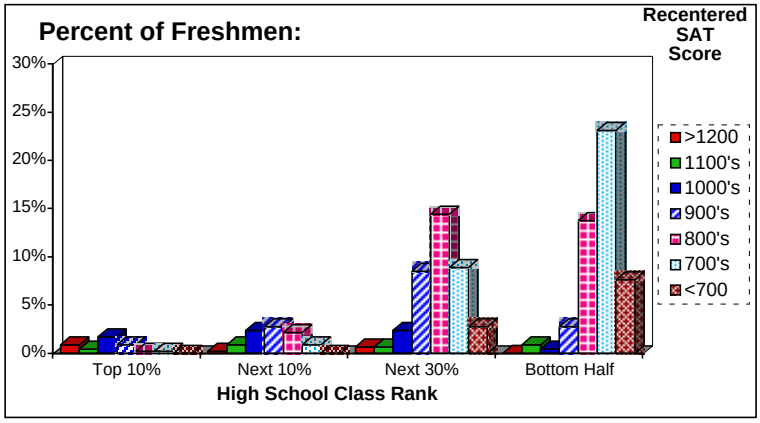

Bachelor's Degree Programs Offered (1996-97)

Bachelor's Degrees Conferred: 564

Discipline Area	Specific Majors (Number of Bachelor's Degrees Conferred)
Agric.&Nat.Res.	
Arch. & Env. Des.	
Area Studies	
Biological Sciences	Biology, General(37)
Business & Mgmt.	Accounting(40), Business Management & Administration, Gen(91)
Communications	
Computer & Info Sci	Computer and Information Sciences, General(26)
Education	Elementary(34), Music(0), Physical(4), Health(2), Business Teacher Ed/Vocational(4) Jr High/Intermed/Middle School Teacher(16)
Engineering	
Fine & Applied Arts	Art, General(10), Drama/Theater Arts, General(12)
Foreign Lang & Lit	Spanish Language & Literature(0)
Health Professions	Nursing(13)
Home Economics	
Interdis. Studies	
Letters	English Language and Literature, General(14)
Liberal Arts & Sci	
Mathematics	Mathematics(20)
Physical Sciences	Chemistry, General(6)
Psychology	Psychology, General(71)
Pub. Affs. & Serv.	Criminal Justice/Law Enforcement Admin(84)
Social Sciences	Social Sciences, Gen(5), Economics, Gen(9), History, Gen(15), Geography(3), Political Science & Government(8), Sociology(40)

Admission Information

Director of Admissions: **Mr. Charles Darlington**
Telephone: **910-486-1371; 800-222-2594**
Courses required beyond minimum requirement: **Six units of electives - see catalog**
Application Fee: **$20**
Earliest date for application to be considered for fall term: **September 1**
Latest date for application to be considered for fall term: **August 1**
Earliest date letters of decision for fall admission are expected to be sent out: **October 15**
Latest date letters of decision for fall admission are expected to be sent out: **August 1**

Note: Dates given above are approximate. Actual dates may vary from year to year. Consult campus catalog.

Advanced Placement Accepted

Information on Advanced Placement credit granted appears in Appendix A.

Facilities

Campus Space	156 acres
Residence Halls	9
Special Features	Health & Physical Education Complex, Charles W. Chesnutt Library, Planetarium

Rates of Retention, Graduation, and Persistence for Fall First-Time Full-Time Freshmen

Retention Rate for Fall 1996 Freshmen:	
Freshman to Sophomore	70.9%
Graduation Rates for Fall 1991 Freshmen:	
After 4 Years	19.5%
After 5 Years	37.5%
After 6 Years*	43.2%
Persistence Rates for Fall 1991 Freshmen (Graduated or Still Enrolled):	
After 4 Years	50.2%
After 5 Years	48.2%
After 6 Years	47.3%

*As required by the Student Right to Know and Campus Security Act of 1990.

Full-Time Faculty (Fall 1997)

With Doctorate or First Professional Degree	146
Total	199