UNIVERSITY OF NORTH CAROLINA AT CHARLOTTE

http://www.uncc.edu/

Brief Description

UNC Charlotte comprises six colleges (architecture; arts & sciences; business administration; engineering; education; and nursing and health professions) and the recently created School of Information Technology within the William States Lee College of Engineering. The University's graduate school conducts a broad array of programs leading to master's degrees and increasing opportunities for doctoral education. A comprehensive university offering programs at the baccalaureate, master's, and doctoral levels, UNC Charlotte has been recognized by Barron's 300 and U.S. News & World Report as an excellent comprehensive university. UNC Charlotte is committed to equality of opportunity. To further racial integration, the University actively seeks to recruit and enroll a greater number of black students.

History

Established as Charlotte Center of the University of North Carolina in 1946. Became Charlotte College, a two-year community college, in 1949 and a four-year, state-supported college in 1963. Merged into the University of North Carolina in 1965.

Location

Eight miles from uptown Charlotte, the largest city in the Carolinas with a metropolitan population of more than 1.1 million.

Academic Calendar (1998-99)

Class Periods				Vacations/Holidays		
Fall Term	Spring Term	Summer Terms	Commencement	Fall Break	Winter Break	Spring Break
8/24-12/18	1/13-5/12	5/27-7/2, 7/6-8/11	12/19, 5/15	10/12	12/19-1/9	3/8-3/12

Undergraduate Enrollment (Fall 1998):

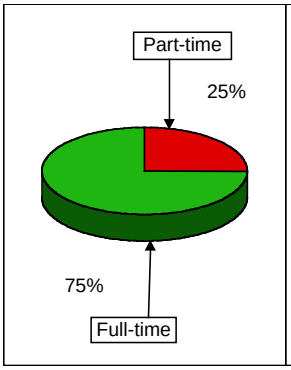

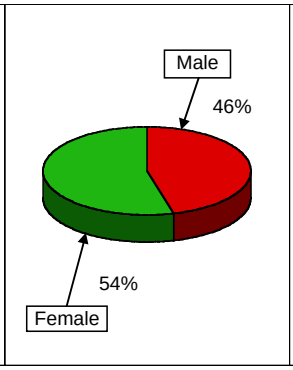

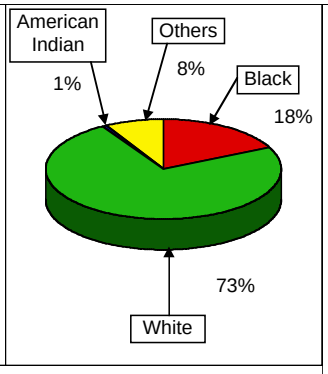

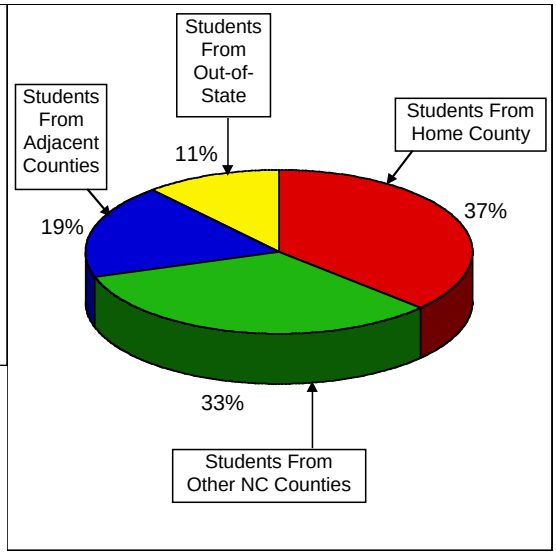

Student Services

Alumni Affairs	Food Service	Intramural & Recreation	Sororities: 7
Career Services	Disabled Student Serv	Minority Student Serv	Student Activities
Counseling	Health Services	Orientation	Student Center
Cultural Programs	Housing	Religious Affairs	Student Records
Discipline/Judiciary	Intercollegiate Athletics	Research	Testing
Fraternities: 13	International Students	Security	Veterans

Est. Annual Student Costs (1998-99)

Tuition	in-state	$918
	out-of-state	$8,188
Required Fees		$916
Room	(double occupancy)	$1,900
Board	(full meal plan)	$1,770
Books		$780
Other Expenses	in-state	$2,200
	out-of-state	$2,200
Total Student Budget		
	in-state	$8,484
	out-of-state	$15,754

Student Financial Aid, 1997-98

% of Freshmen Receiving Any Aid	**51.0%**
% of Freshmen Receiving Any Need-Based Aid	**46.0%**
% of Full-Time Undergrad. Students Receiving Pell Grants	**30.9%**

Scholarship Programs: Numerous scholarships and other forms of financial aid available; consult campus catalog and contact Financial Aid Office.

Priority Application Filing Date:	April 1
Earliest Date of Award Notification:	April 1
Latest Date of Award Notification:	May 1 (if priority date is met)

Note: Dates given above are approximate. Actual dates may vary from year to year. Consult campus catalog.

Director of Student Financial Aid: Mr. Curtis Whalen

Telephone Number: 704-547-2461

Freshman Class Profile (Fall 1998)*

UNIVERSITY OF NORTH CAROLINA AT CHARLOTTE

Number of Freshmen:

High School Class Rank	Combined Recentered SAT Score: 1200 or more	1100-1199	1000-1099	900-999	800-899	700-799	<700	Total
Top 10%	79	72	75	41	14	2	1	284
Next 10%	57	87	131	117	55	15	0	462
Next 30%	60	142	274	313	202	52	7	1,050
Bottom Half	15	26	45	57	34	13	4	194
Total	211	327	525	528	305	82	12	1,990

*Includes only freshmen with SAT scores and a reported high school class rank.

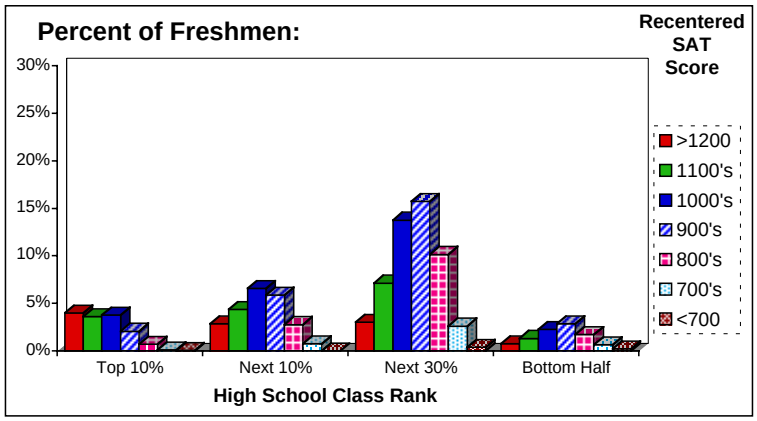

Bachelor's Degree Programs Offered (1997-98)

Bachelor's Degrees Conferred: 2,511

Discipline Area	Specific Majors (Number of Bachelor's Degrees Conferred)
Agric.&Nat.Res.	
Arch. & Env. Des.	Architecture(83)
Area Studies	Afro-American Studies(6)
Biological Sciences	Biology, General(108)
Business & Mgmt.	Business, General(2), Business Admin & Mgmt, Gen(435), Accounting(104)
Communications	Communications, General(81)
Computer & Info Sci	Computer & Information Sciences, General(77)
Education	Special Ed(23), Elementary Ed(150), Jr.High/Intermed./Middle Sch. Ed(10), Health Teacher Ed(28)
Engineering	Civil Engr, Gen(63), Electrical, Electronic, & Communications Engr(40), Mechanical Engr(57), Engineering Technologies(99)
Fine & Applied Arts	Dance(7), Drama/Theater Arts, Gen(9), Art, Gen(62), Music, Gen Performance(5)
Foreign Lang & Lit	German Lang & Literature(6), French Lang & Literature(11), Spanish Lang & Literature(7)
Health Professions	Medical Technology(0), Human Services, Gen(5), Nursing(87)
Home Economics	Individual & Family Development Studies, Gen(21)
Interdis. Studies	
Letters	English Language & Lit, General(122), Philosophy(11), Religion/Religious Studies(14)
Liberal Arts & Sci	
Mathematics	Mathematics(23)
Physical Sciences	Chemistry, Gen(27), Earth & Planetary Sciences(25), Physics, General(5), Geology(4)
Psychology	Psychology, General(223)
Pub. Affs. & Serv.	Criminal Justice/Law Enforcement Admin(152), Social Work(46)
Social Sciences	Anthropology(15), Economics,Gen(32), Geography(20), History,Gen(75), Political Science & Government(64), Sociology(67)

Admission Information

Director of Admissions: **Mr. Craig Fulton**
Telephone Number: **704-547-2213**
Courses required beyond minimum requirement: **Two years of the same foreign language**
Application Fee: **$35**
Earliest date for application to be considered for fall term: **September 1**
Latest date for application to be considered for fall term: **July 1**
Earliest date letters of decision for fall admission are expected to be sent out: **October 1**
Latest date letters of decision for fall admission are expected to be sent out: **August 1**

Note: Dates given above are approximate. Actual dates may vary from year to year. Consult campus catalog.

Advanced Placement Accepted

Information on Advanced Placement credit granted appears in Appendix A.

Facilities

Campus Space	950 acres
Residence Halls	Housing to accommodate 4,084 (suites, apartments & high-rise halls)
Special Features	Campus located adjacent to high-tech research park, University City (European-style village) and medical park

Rates of Retention, Graduation, and Persistence for Fall First-Time Full-Time Freshmen

Retention Rate for Fall 1997 Freshmen:	
Freshman to Sophomore	78.7%
Graduation Rates for Fall 1992 Freshmen:	
After 4 Years	18.4%
After 5 Years	42.4%
After 6 Years*	50.9%
Persistence Rates for Fall 1992 Freshmen (Graduated or Still Enrolled):	
After 4 Years	57.0%
After 5 Years	56.3%
After 6 Years	56.4%

*As required by the Student Right to Know and Campus Security Act of 1990.

Full-Time Faculty (Fall 1998)

With Doctorate or First Professional Degree	490
Total	611