FAYETTEVILLE STATE UNIVERSITY

http://www.uncfsu.edu/

Brief Description

A comprehensive university offering degree programs at the baccalaureate, masters and doctoral levels. Instructional programs are organized under the schools of Business and Economics, Education, and the College of Arts and Sciences. Provides undergraduate instruction in the education center at nearby Fort Bragg/Pope AFB. Offers graduate degrees in elementary education, middle grades education, special education, school administration, secondary education, business administration, English, history, biology, mathematics, psychology, social work, political science, sociology, and doctoral degree in educational leadership. FSU is committed to equality of opportunity. To further racial integration, the University actively seeks to recruit and enroll a greater number of non-Black students.

History

Established as Howard School in 1867. Became state-supported State Colored Normal School in 1877, and Normal State School in 1926. First four-year class graduated and institution renamed Fayetteville State Teachers College in 1939. Became Fayetteville State College in 1963 and Fayetteville State University in 1969. Merged into the University of North Carolina in 1972.

Location

Fayetteville (city-county population: 308,000), home of Fort Bragg/Pope AFB (48,000) and a trade and business center in the sandhills area, designated as an "All American City." Nearby are the resorts of Southern Pines and Pinehurst.

Academic Calendar (2002-2003)

Class Periods				Vacations/Holidays		
Fall Term	Spring Term	Summer Terms	Commencement	Fall Break	Winter Break	Spring Break
8/21-12/17	1/8-5/7	5/19-6/19, 7/2-8/5	12/14, 5/10	10/17-10/18	12/18-1/7	3/10-3/15

Undergraduate Enrollment (Fall 2002):

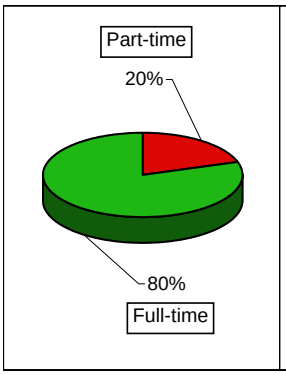

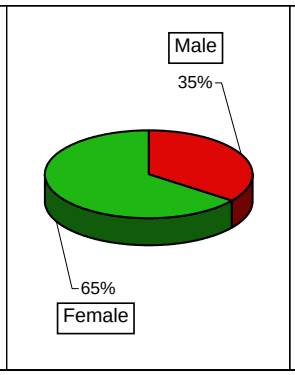

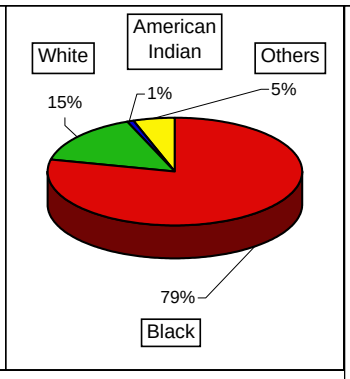

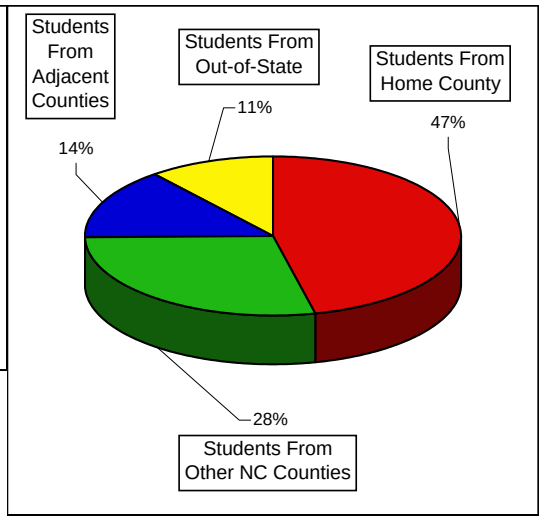

Student Services

Alumni Affairs	Food Service	Intramural & Recreation	Sororities: 4
Career Services	Disabled Student Serv	Minority Student Serv	Student Activities
Counseling	Health Services	Orientation	Student Center
Cultural Programs	Housing	Research	Student Records
Discipline/Judiciary	Intercollegiate Athletics	Security	Testing
Fraternities: 4	International Students		Veterans

Est. Annual Student Costs (2002-2003)

Tuition	in-state	$1,258
	out-of-state	$10,173
Required Fees		$794
Room	(double occupancy)	$2,120
Board	(full meal plan)	$1,700
Books		$384
Other Expenses	in-state	$1,860
	out-of-state	$3,110
Total Student Budget		
	in-state	$8,116
	out-of-state	$18,281

Student Financial Aid, 2001-2002

% of Freshmen Receiving Any Aid	**71.2%**
% of Freshmen Receiving Any Need-Based Aid	**50.2%**
% of Full-Time Undergrad. Students Receiving Pell Grants	**70.6%**

Scholarship Programs: Numerous scholarships and other forms of financial aid available; consult campus catalog and contact Financial Aid Office.

Priority Application Filing Date:	April 1
Earliest Date of Award Notification:	May 1
Latest Date of Award Notification:	Into fall semester

Note: Dates given above are approximate. Actual dates may vary from year to year. Consult campus catalog.

Dir. of Financial Aid & Veterans Services: Ms. Lois McKoy
Telephone Number: 910-672-1325

Freshman Class Profile (Fall 2002)*

FAYETTEVILLE STATE UNIVERSITY

Number of Freshmen:

High School Class Rank	Combined Recentered SAT Score: 1200 or more	1100-1199	1000-1099	900-999	800-899	700-799	<700	Total
Top 10%	3	5	16	16	5	1	0	46
Next 10%	0	3	23	18	15	6	0	65
Next 30%	5	11	34	65	102	67	0	284
Bottom Half	1	3	10	33	98	159	0	304
Total	9	22	83	132	220	233	0	699

*Includes only freshmen with SAT scores and a reported high school class rank.

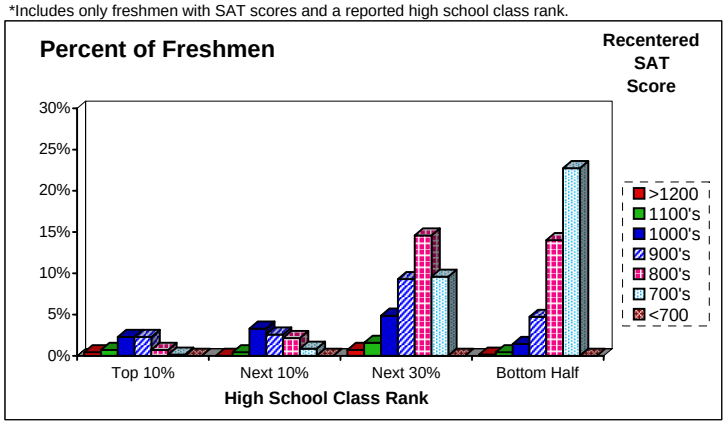

Bachelor's Degree Programs Offered (2001-2002)

Bachelor's Degrees Conferred: 563

Discipline Area	Specific Majors (Number of Bachelor's Degrees Conferred)
Agricultural Bus./Sci.	
Architecture	
Area, Ethnic Studies	
Biological Sciences	Biology, General(23)
Business Mgmt.	Business Administration & Management, Gen(90), Accounting(11), Business/Managerial Economics(9), Finance(3)
Communications	
Computer & Info Sci	Computer Science(28)
Education	Elementary(33), Jr. High/Intermed(12), Business Teacher Ed/Voc(2), English(4), Health(1),Marketing Op(0),Math(5),Music(3),Physical Ed Teaching & Coaching(3), Social Science(1), Biology(2), Spanish(1),
Engineering	
Visual & Perf Arts	Dramatic/Theater Arts(8), Art, General(12)
Foreign Lang & Lit	Spanish Language & Literature(11)
Health Professions	Nursing(10)
Home Economics	
Multi/Interdis. Studies	
English Lang./Philosophy	English Language and Literature, General(18)
Liberal Arts & Sci	
Mathematics	Mathematics(11)
Physical Sciences	Chemistry, General(3)
Psychology	Psychology, General(61)
Parks, Rec. & Leisure	
Protective Serv/Pub.Admin	Criminal Justice Studies(71)
Social Sciences/History	Geography(6), History, Gen(50), Political Science, General(15), Sociology(56)

Admission Information

Director of Admissions: **Mr. Charles Darlington**
Telephone Number: **910-672-1371; 800-222-2594**

Courses required beyond minimum requirement: **Six units of electives - see catalog**

Application Fee: **$25**

Earliest date for application to be considered for fall term: **September 1**

Latest date for application to be considered for fall term: **August 1**

Earliest date letters of decision for fall admission are expected to be sent out: **October 15**

Latest date letters of decision for fall admission are expected to be sent out: **August 1**

Note: Dates given above are approximate. Actual dates may vary from year to year. Consult campus catalog.

Advanced Placement Accepted

Information on Advanced Placement credit granted appears in Appendix A.

Facilities

Campus Space	156 acres
Residence Halls	9
Special Features	Off-Campus Housing-University Place, Health & Physical Education Complex, Charles W. Chesnutt Library, Planetarium

Rates of Retention, Graduation, and Persistence for Fall First-Time Full-Time Freshmen

Retention Rate for Fall 2001 Freshmen:

Freshman to Sophomore	73.9%

Graduation Rates for Fall 1996 Freshmen:

After 4 Years	23.0%
After 5 Years	34.2%
After 6 Years*	38.4%

Persistence Rates for Fall 1996 Freshmen (Graduated or Still Enrolled):

After 4 Years	41.2%
After 5 Years	41.9%
After 6 Years	41.7%

*As required by the Student Right to Know and Campus Security Act of 1990.

Full-Time Faculty (Fall 2002)

With Doctorate or First Professional Degree	141
Total	204